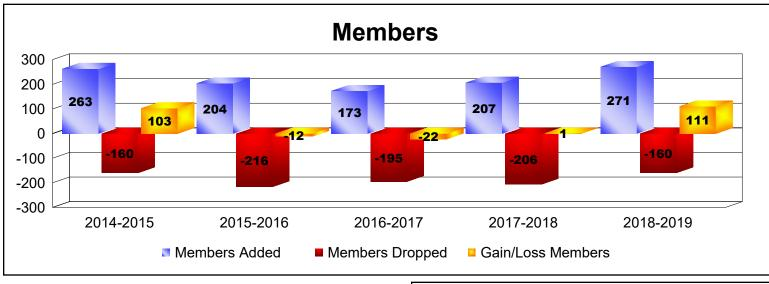
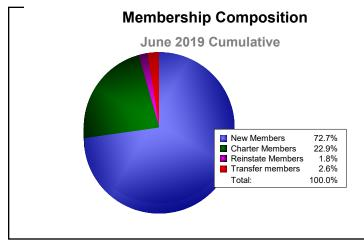
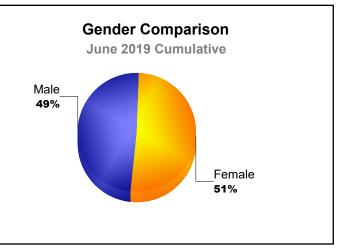
District 310 A1

As of June 2019 Cumulative

Year	New Clubs	Dropped Clubs	Gain/ Loss Clubs	New Members	Charter Members	Reinstate Members	Transfer Members	Total Member Added	Total Members Dropped	Gain/ Loss Members
2014-2015	1	-3	-2	213	29	17	4	263	-160	103
2015-2016	3	-1	2	91	95	16	2	204	-216	-12
2016-2017	0	0	0	145	8	14	6	173	-195	-22
2017-2018	2	-1	1	122	74	4	7	207	-206	1
2018-2019	2	0	2	197	62	5	7	271	-160	111
Average	2	-1	1	154	54	11	5	224	-187	36
3 2 1 0 -1 -2 -3	1-3	-2	3	2	0 0	0	2	1 2	2	
-0	2014-2015		2015-2016		2016-20)17	2017-2018		2018-2019	
				New Clubs		Clubs 📮 G	ain/Loss Clu	bs		







MBR0065